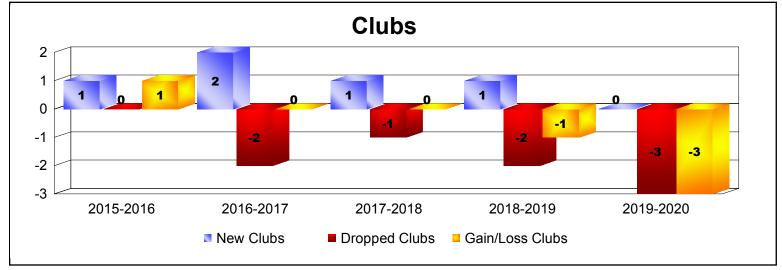
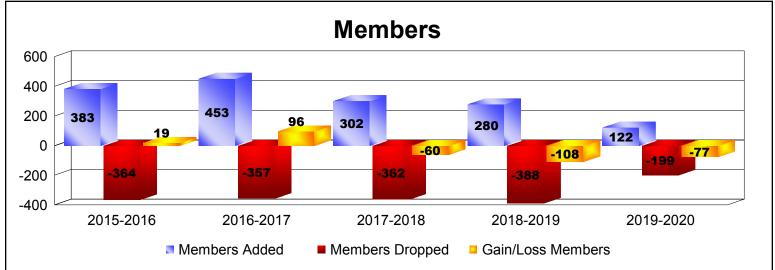
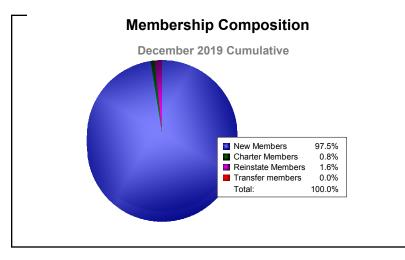
District 354 H

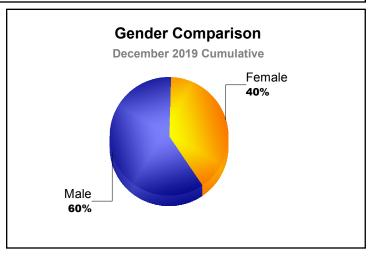
As of December 2019 Cumulative

Year	New Clubs	Dropped Clubs	Gain/ Loss Clubs	New Members	Charter Members	Reinstate Members	Transfer Members	Total Member Added	Total Members Dropped	Gain/ Loss Members
2015-2016	1	0	1	346	32	5	0	383	-364	19
2016-2017	2	-2	0	378	62	11	2	453	-357	96
2017-2018	1	-1	0	261	30	11	0	302	-362	-60
2018-2019	1	-2	-1	226	29	23	2	280	-388	-108
2019-2020	0	-3	-3	119	1	2	0	122	-199	-77
Average	1	-2	-1	266	31	10	1	308	-334	-26









MBR0065 Page 1 of 1 1/6/2020 4:33:37AM